
Double Gate Fold Layout Guide



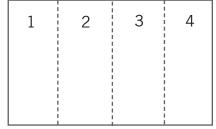
Mailing Panel Specifications

Return Address 1 Main Street Anytown, ST 12345 Recipient 123 Park Lane Anytown, ST 12345 Return Address 1 Main Street Anytown, ST 12345 Recipient 123 Park Lane Anytown, ST 12345

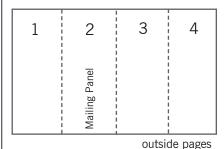
Mailing Address Placement

The Mailing Address can be placed anywhere on the panel, as long as it is above the 5/8" area reserved for the USPS. See examples to the left.

Double Gate fold Panel Layout



inside pages



Panels 2 & 3 are of equal size. Panels 1 & 4 are of equal size, but slightly shorter than panels 2 & 3.

Interactive Folding Guide

Printing Partners has an interactive Folding Guide located on our website. This guide will give you the panel sizes you need to build your double gate fold piece.

Other types of folds are also available on the guide.

Look under
Resources > Knowledge Library >
Folding Guide



929 W 16th Street, Indianapolis, IN 46202

PrintingPartners.net